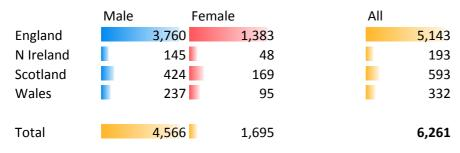
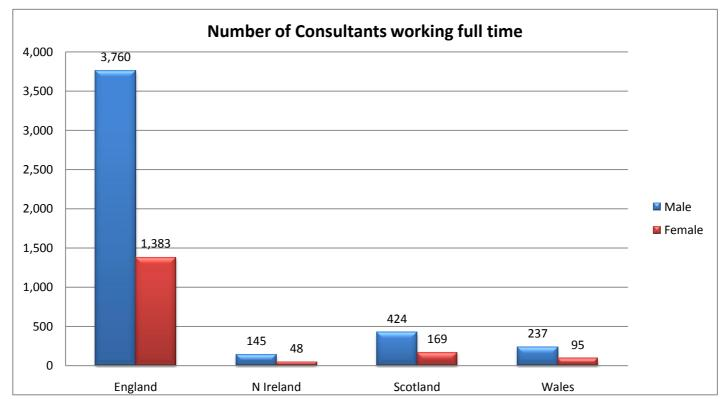
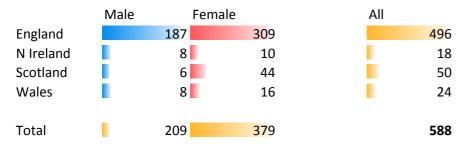
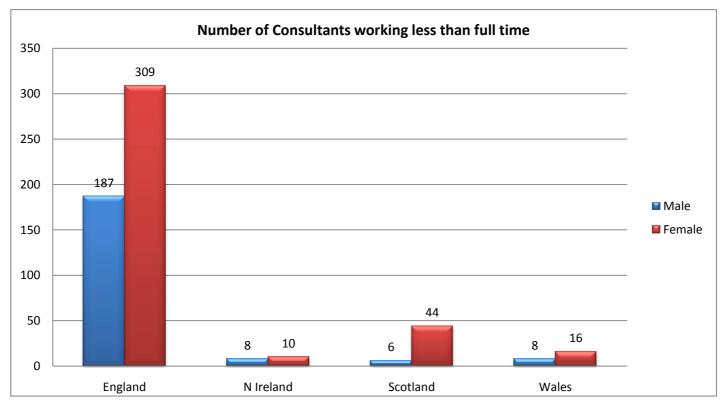
Number of Consultants working full time (10 Pas/SPAs or more per week)





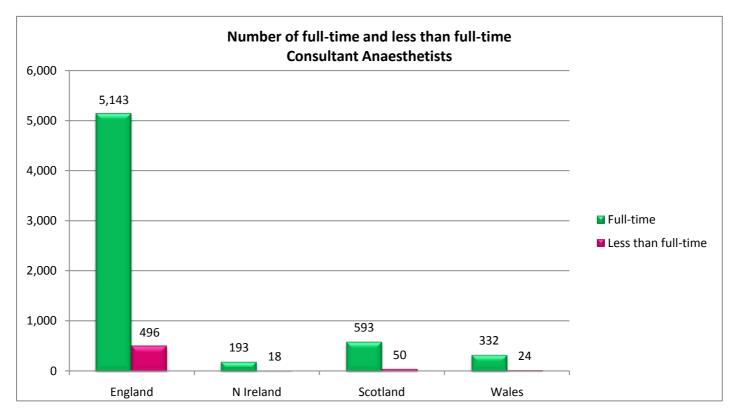
Number of Consultants working less than full time (less than 10 Pas/SPAs per week)





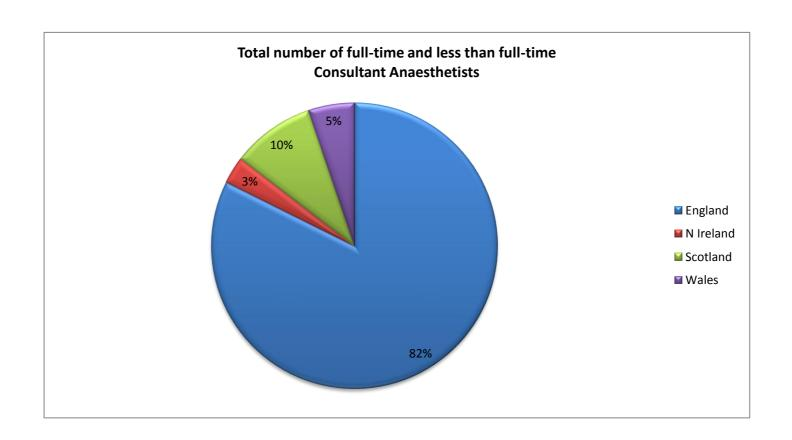
Number of full-time and less than full-time Consultant Anaesthetists

	Full-time	Less than full-t	ime All	
England	5,14	496		5,639
N Ireland	19	3 18		211
Scotland	59	3 50		643
Wales	33	2 24		356
Total	6,26	588		6,849

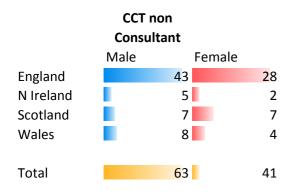


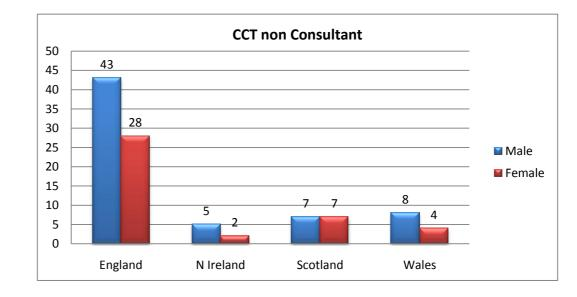
Total number of full-time and less than full-time Consultant Anaesthetists

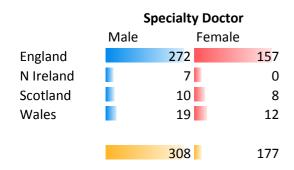
England	5,639
N Ireland	211
Scotland	643
Wales	356

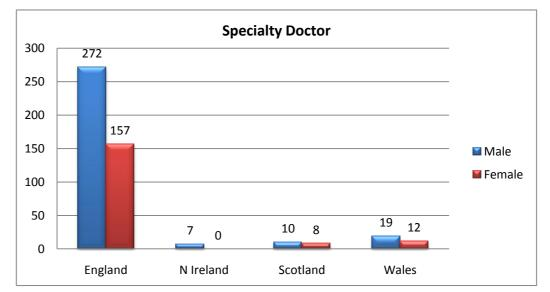


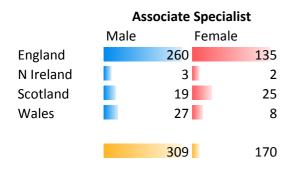
Number of other career grade anaesthetists

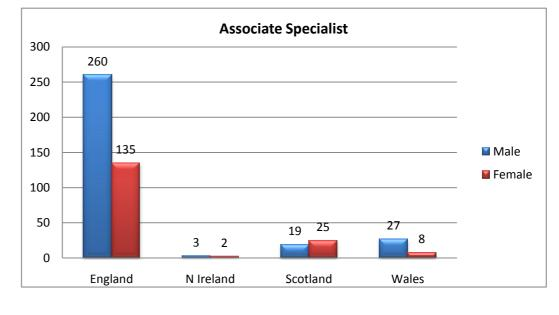


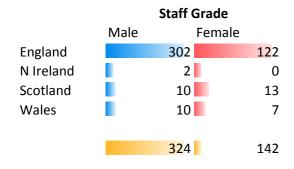


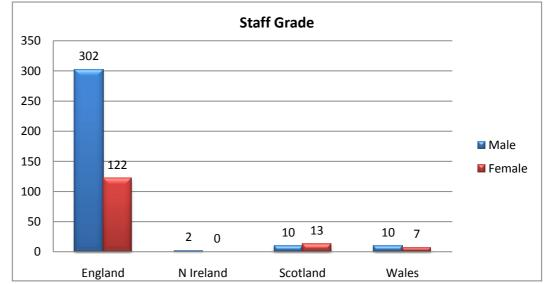




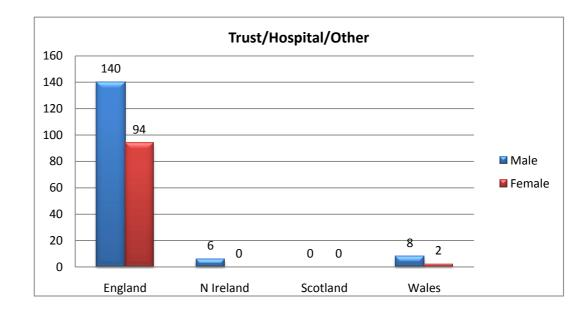


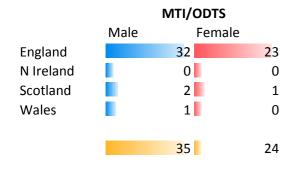


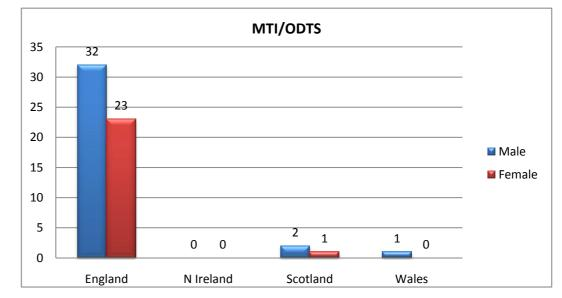




	Trus	Other	
	Male	Fema	ale
England		140	94
N Ireland		6	0
Scotland		0	0
Wales		8	2
		154	96

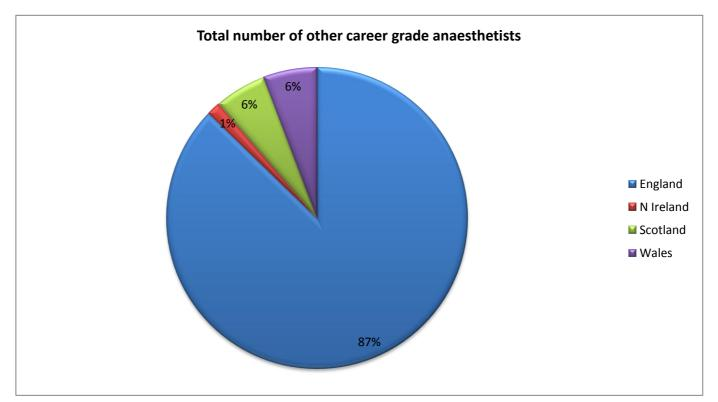




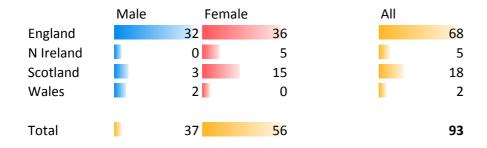


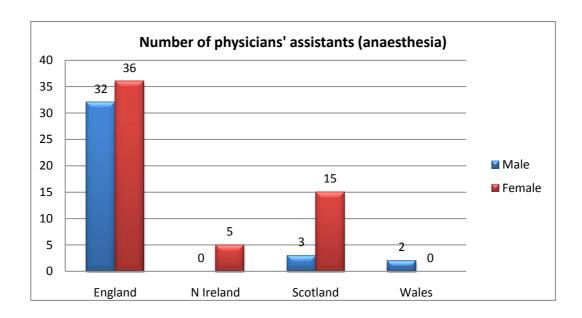
Total number of other career grade anaesthetists

	CCT non	Specialty	Associate	Staff Grad	le Trust/Hos	pit MTI/ODTS	All	
England		71 42	9 3	395	424	234	55	1608
N Ireland		7	7	5	2	6	0	27
Scotland		14 1	.8	44	23	0	3	102
Wales		12 3	1	35	17	10	1	106
Total	1	04 48	5 4	179	466	250	59	1843



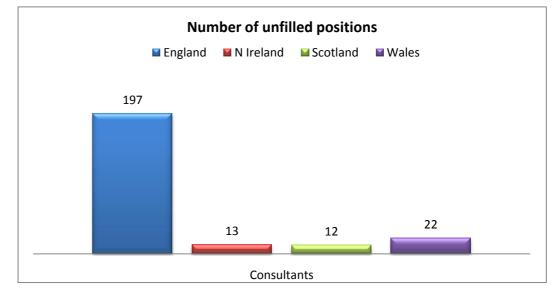
Number of physicians' assistants (anaesthesia)

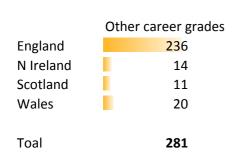


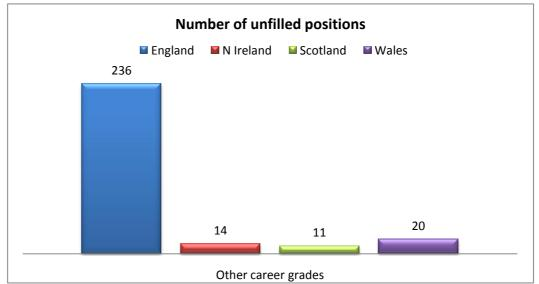


Number of unfilled positions

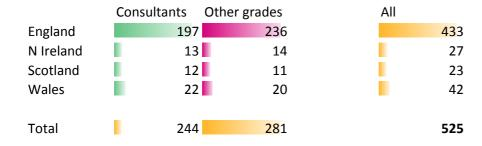
	Consultants					
England		197				
N Ireland		13				
Scotland		12				
Wales		22				
Total		244				

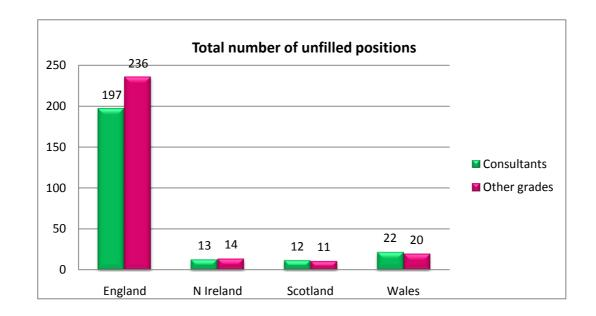






Total number of unfilled positions

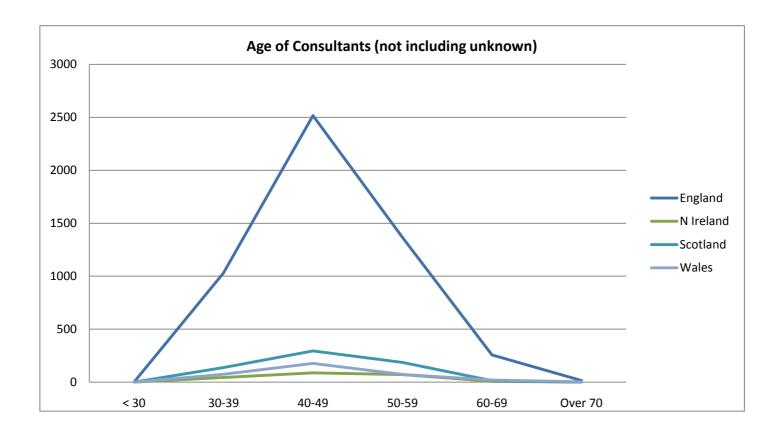




Number of Consultants aged:

	<30	30-	39	40	-49	50	-59	60-	69	Over 70		
	Male & Fer	nal Male	Female	Male	Female	Male	Female	Male	Female	Male	Female	
Eng		0	671	360	1738	779	1031	336	202	55	3	12
NI		0	27	16	64	24	53	18	6	1	0	0
Scot		0	85	53	187	108	149	36	10	3	0	0
Wal		0	47	27	121	56	51	21	17	2	0	2
Total	I	0	830	456	2110	967	1284	411	235	61	3	14

	< 30	30-39	40-49	50-59	60-69	Over 70	unknown All	
England	0	1031	2517	1367	257	15	452	5639
N Ireland	0	43	88	71	7	0	2	211
Scotland	0	138	295	185	13	0	12	643
Wales	0	74	177	72	19	2	12	356
Total	0	1286	3077	1695	296	17	478	6849



Number of anaesthetists expected to retire by 31st December 2011

	Consultant			CCT	non C	onsultar	nt	SAS	SAS Trust			To	Total	
	Male		Fem	ale	Ma	le	Fen	nale	Male	Fem	nale Male	Fe	male	
England		134	4		33		1		0	35	11	6	11	231
N Ireland		4	4		1		0		0	0	0	0	0	5
Scotland		1	5		4		0		0	0	2	0	1	22
Wales		10	0		3		0		0	3	1	1	2	20
Total		163	3		41		1		0	38	14	7	14	278
	Consu	ultant	CCT	non Co	nsı SAS	,	Tru	st	Total					
England		167		1		46		17		231				
N Ireland		5		0		0		0		5				
Scotland		19		0		2		1		22				
Wales		13		0		4		3		20				
Total		204		1		52		21		278				
			_											

